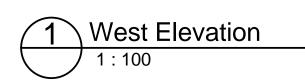


MATERIAL LEGEND							
CP01	PLANTER WALL UPSTAND						
GB01	GLASS BALUSTRADE						
GL01	GLASS						
OS01	BI-FOLD SCREENS - PERFORATED PROFILED ZINC OR SIMILAR PANELS ON METAL FRAME						
PL01	PLANTING - TO BE SPECIFIED BY LANDSCAPE ARCHITECT						
WA01	SEPARATION WALL – FIBRE CEMENT PANELED WITH MESH STRUCTURE FOR PLANTING						









mmencing work. awing is strictly prohibited without the consent of Peddle Thorp and	PTW	PTW Architects Level 13, 9 Castlereagh St	T 612 9232 5877 F 612 9221 4139			BARANGAROO SOUTH	The second se		
y loss or claims whatsoever arising from or in respect of any errors wer transferred from the computer system of the Architect to the ants. onsible for checking accuracy and completeness of data received.		Sydney NSW Australia 2000	www.ptw.com.au	Lend Lease			West Elevation		
or whole shall be at the users risk. solely representations of the Project information and cannot be relied n on the PDF versions of the drawings as provided by the Architect.	Collaborating Architects			Developer	Lend Lease				
				Project Management & Construction	Lend Lease		Drawn By Date RP 05/11/12	Purpose PA1	Approv RP
				Design	Lend Lease				
	Consultant			30 The Bond 30 Hickson Road Millers Point NSW 2000	www.lendlease.com	www.lendlease.com	0 1 2 Project No. Site No. Drawing No.		
				These designs, plans and specifications and the copyright there in are the property of Lend Lease and must not be used, reproduced or copied wholly or in part without the written permission of Lend Lease.			212.022 BR	R9 A	SKP

